

Exploring adaptivity through strategy and talent

REGIONAL ANALYSIS: ASIA-PACIFIC











EXECUTIVE SUMMARY

In this regional analysis of Boyden's global report, **Exploring adaptivity through strategy and talent**, we highlight findings and trends in Asia-Pacific with sector insight from Boyden partners.

Business leaders in the region are facing a slowing trajectory on growth, particularly in China, a contraction in manufacturing activity and weakening global demand for exports. However, GDP growth remains robust, with Asia predicted to contribute around 70% to global growth this year¹ in the face of inflation, debt and financial vulnerabilities.

Our respondents are therefore very confident in their organisation's growth potential. However, at a more granular level, there are acknowledged challenges ahead. Growth driven by digital transformation and innovation prompts a need for different executive skill sets, while structural change is stimulating a thirst for more diverse and globally-focused executives.

While the executive looks for greater operational input from the board, leadership visibility is mission-critical to inspire teams, drive change and attract or retain talent. Our findings show strong indicators for adaptivity in a region with broadening global perspectives.

What is the value of this research for our Asia-Pacific clients and business leaders?

The ability to benchmark instinct against data from regional peers, discovering talent priorities for business longevity and future relevancy. Our findings distil mission-critical conversations in a vacuum of time:

- How do our approaches to strategy and talent compare with global peers?
- How well aligned is our talent to the growth potential of our organisation?
- What is the best talent investment to support our growth drivers?
- What priority risks are driving decision-making in other organisations?
- Are we in keeping with regional peers or out of kilter in managing talent?
- What are the most valuable soft skills for recalibrating our culture?
- Do skills on our board correlate with complexity in the market?

Our research findings show a cohesive narrative around adaptive leadership, rapid change, digital transformation, strategic flexibility and agile decision-making.

Respondents in Asia-Pacific are the most confident worldwide in their organisation's growth potential to 2025; at the highest level, 57% are very confident, compared with 50% in South

¹ $\,$ IMF Q2 2023, with growth rising to 4.6% in 2023, from 3.8% in 2022.



America, 36% in Europe and 30% in North America. Respondents in technology are the most confident, with 72% very confident, driving growth through innovation.

87% very confident or confident in organisational growth potential vs.
75% very confident or confident in having the right talent to align with strategy
76% very confident or confident in the leadership team

The top three growth drivers are **digital transformation**, innovation and research & development; correlating with this, skills in **innovation/business transformation** and **digital** (AI, robotics, machine learning) are the top skills in need of strengthening. This year, skills in sustainability have moved from bottom of the list to third priority in recognition of growth opportunities here.



44% need to strengthen skills in innovation/business

41% need to strengthen skills in digital (AI, robotics, machine learning)

35% need to strengthen skills in sustainability

29% have a Chief Sustainability Officer

23% have a dedicated sustainability lead

16% have no designated sustainability lead

This year significant progress has been made in ESG, with the region ahead of the global average in terms of having 'ESG embedded in the culture' or 'part of most business decisions'.

79% think their organisation is investing sufficiently in sustainability

37% report ESG as part of most business decisions

19% of respondents report ESG deeply embedded in their culture

11% have not been able to prioritize ESG

While organisations demonstrate cohesive thinking around strategic skills, talent investment and how best to recruit and retain executives, the external environment is challenging; major issues of climate change and geopolitical risk are put into perspective by dominant fears over global recession, cyberattacks and inflation.



38% identify national economic volatility

33% identify cyberattacks

30% identify inflation

In preparing for recession, leadership teams are focusing on **capturing ideas from all parts of the organisation**, more agile decision-making and building new businesses to keep pace with change in consumer habits.

Internally, respondents identify the top risks as jointly **rising business costs**, need for different executive skill sets and employee burnout.



Against this backdrop, the biggest driver of culture shifts is **leadership visibility**, employee needs and customer/client needs, with the most valuable soft leadership skills being **inspiring teams**, **driving change and attracting/retaining talent**.

Structural change is driven by digital advances, strategic flexibility and global growth.

41% identify digital advances 39% identify strategic flexibility 37% identify global growth

Talent remains a point of pain, particularly recruitment.



72% anticipate recruitment challenges over the next year

67% expect retention challenges over the next year

Recruitment concerns are about **competing with bigger brands**, lack of applicable senior-level skill sets and a shrinking talent pool. Organisations are countering this with **performance-based and long-term bonuses**, **flexible working and hybrid working**.

Leadership development for high potentials and hiring new leadership talent remain the top priorities for talent investment for nearly 80% of respondents, followed by hiring more diverse and globally-focused executives. Organisations are pursuing these talent strategies year-on-year to address a need for different executive skill sets.

With so many demands on leaders, the relationship between the board and the executive has become much closer, with a thirst at board level for more skills in **digital** (Al, robotics, machine learning), **innovation/business transformation** and **sustainability** as leaders seek greater operational input from the board.





TABLE OF CONTENTS

For seamless navigation, hyperlinks in the table of contents and top navigational bar throughout allow for direct access to each section.

01. Barometer on confidence	6
02. Growth outlook	13
03. Talent landscape	22
04. Cultural landscape	33
05. The board	38

A note on visual theme:

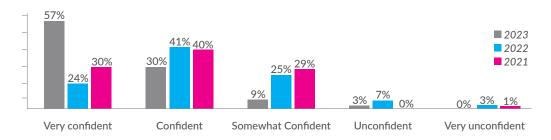
The recurring motif of rivers serves as a powerful visual metaphor for the concept of adaptive leadership. Much like rivers display extraordinary adaptability and the capacity to navigate obstacles, these images highlight the parallel qualities found in modern leaders. By drawing on the metaphor of rivers, we emphasize the relevance of agility, flexibility, and navigational acumen in guiding organisations through today's ever-changing and demanding landscapes.



Confidence in organisational growth potential to 2025, at 87%, is more than 20 points higher than last year, when 65% of respondents in Asia-Pacific were very confident or confident; and 10 points higher than the global average of 77% very confident or confident.


Findings show diverging opinions, with confidence in Asia/Pacific boosted by the high proportion of respondents feeling very confident, at 57%, next to 30% who are confident. A very low proportion, 9%, are somewhat confident this year.

Respondents in Asia-Pacific reveal more decisive opinions this year, bifurcating between 57% who are very confident, and 30% who are confident. Just under 10% are relatively undecided and somewhat confident.





57% Very Confident
30% Confident





GROWTH OUTLOOK TALENT LANDSCAPE CULTURAL LANDSCAPE

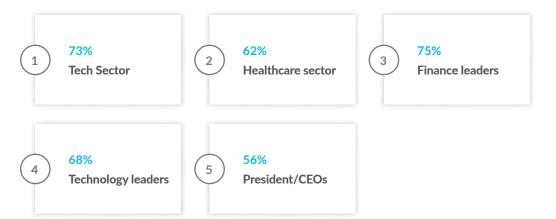
THE BOARD



High levels of confidence are driven by the **tech sector** where 73% of respondents are very confident, expecting growth to be driven by innovation; also, **healthcare**, where 62% of respondents are very confident, expecting growth to be driven by innovation and human capital.

By job function, finance leaders are the most confident overall, with 75% feeling very confident; they expect growth to be driven by digital transformation and customer expectations. The next most confident group are technology leaders, among whom 68% are very confident and expect growth to be driven equally by innovation and digital transformation. Over half, 56% of President/CEOs are very confident and expect growth to be driven by innovation.

Respondents who are particularly bullish, very confident, are in the following sectors and roles:





Boyden Global Executive Survey 2023Regional Analysis: Asia-Pacific



Digital transformation and innovation have emerged as powerful catalysts for growth. Organisations are recognizing the pressing need for executives equipped with novel skill sets to navigate this landscape effectively.

While confidence in growth potential is high, achieving alignment between talent and strategy remains a challenge. This underscores the importance of nurturing and recruiting talent effectively to capitalize on the region's growth opportunities.

-Melody Chang, Principal, China

Growth confidence has declined in the post-Covid consumer and retail sector. Brands are continuously seeking ways to leverage new technologies like AR/VR, automation, supply chain monitoring, contactless payments, and AI, with a strong focus on building customer relationships, telling impactful stories, and reducing frictions across all business processes.

Consumers spanning various market tiers, from mass/ value to high-end/luxury, are displaying increasing levels of sophistication. As a result, leaders must be adept at leading teams across all functions to prioritize the overall customer experience.

-Thomas Fortier, Partner, Japan



Talent aligned to strategy

There is a persistent gap between confidence in organisational growth potential, at 87% and having the **right talent to align with strategy**, at 75%, revealing a 12-point difference this year

While confidence in growth potential has increased, so has talent confidence, at 75%, significantly higher than 47% in 2022 and 44% in 2021. This suggests that investing in leadership development, hiring new talent and retraining or redeploying existing talent is beginning to pay off, with Asia-Pacific catching up with other regions benefiting from such investments.

We look at talent confidence across three distinct areas: (i) overall workforce; (ii) leadership team; and (iii) the board or executive committee.

Globally, findings show that confidence tends to rise with seniority to board level, but in Asia-Pacific the greatest confidence is in the **leadership team**, followed by the overall workforce, and then the **board or executive committee**; confidence in the board or executive committee is 4 points lower than in the **leadership team**.

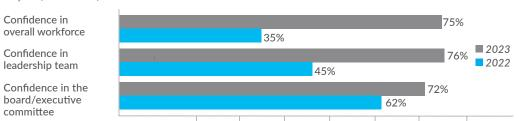
Year-on-year comparison reveals a massive increase in talent confidence in the region, particularly in the **overall workforce** and **leadership team** this year, rising by 40 and 32 points respectively, and by a margin of 10 points for the board or executive committee. In 2022, confidence levels for the overall workforce and leadership team were much lower in Asia-Pacific than global averages, and the same for the board or executive committee; they are now higher than the global average across all levels of the organisation

organisational growth potential

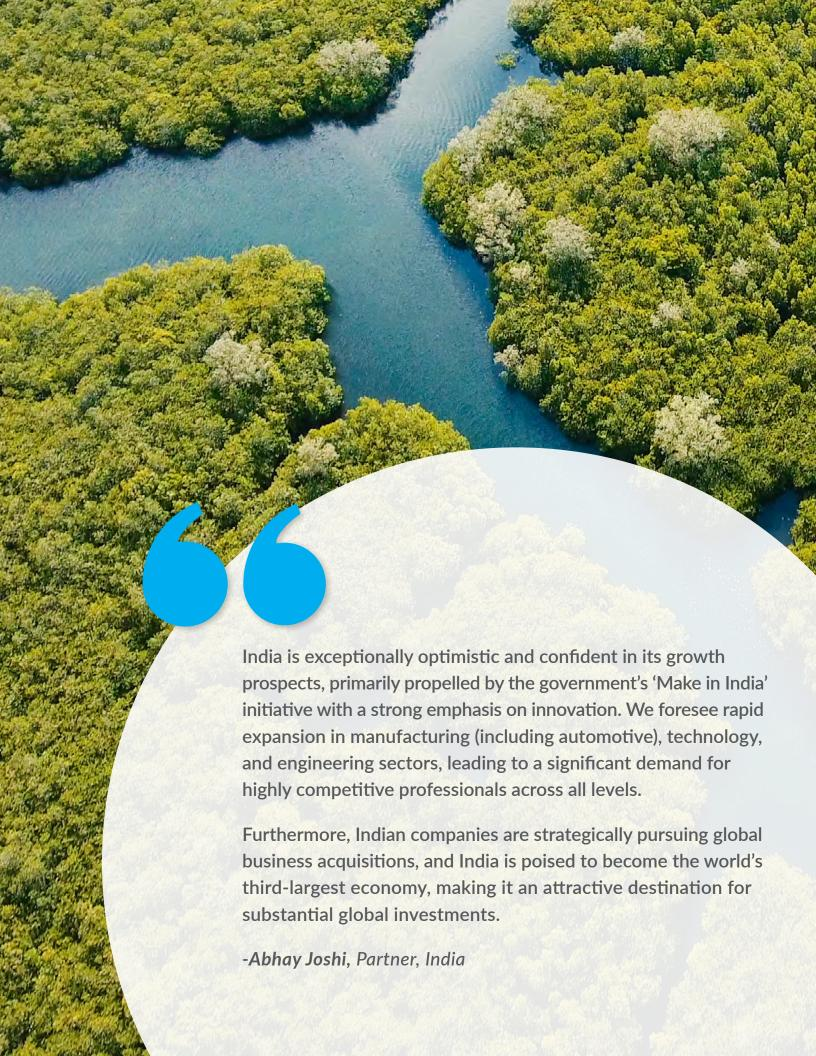


Confidence in having the right talent to align with strategy

Very confident or confident







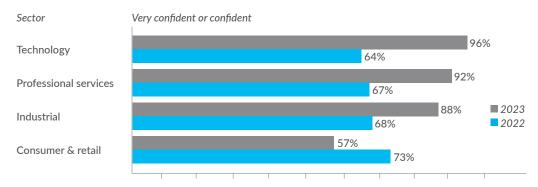


A closer look

Confidence by sector

Respondents in the **tech sector** are the most confident in their organisation's growth potential this year, with **96%** of respondents very confident or confident. Confidence has increased significantly in all featured sectors, except for **consumer & retail**, the least confident at **57%**, revealing a 16-point drop compared with 2022.

Confidence has increased significantly in the **industrial sector**, up from 44% very confident or confident in 2022 to 69% this year. Confidence has improved in the **academic sector**, up from 41% to 53%. The biggest fall in confidence is in **consumer & retail**, down 10 points.



Confidence by job function

- **Finance leaders** have the highest very confident scores with 75% very confident in their organisation's growth potential:
 - In preparing for recession, they point to shifts in corporate resource allocation and more cognitive diversity within teams.
- Technology/digital leaders are the most confident overall, with 68% very confident and 32% confident, amounting to full confidence:
 - ☑ In preparing for recession, they point to greater use of Al/robotics/automation.
- Operations leaders are 61% very confident:
 - In preparing for recession, they point to capturing ideas from all parts of the organisation and increased engagement with the board.
- President/CEOs are 56% very confident:
 - In preparing for recession, they point to capturing ideas from all parts of the organisation and more agile decision-making.
- HR leaders are 58% very confident:
 - In preparing for recession, they point to more agile decision-making and leveraging HR expertise.
- Marketing/sales leaders have the lowest very confident scores with 36% very confident:
 - ✓ In preparing for recession, they point to more agile decision-making and capturing ideas from all parts of the organisation.

GROWTH OUTLOOK

TALENT LANDSCAPE CULTURAL LANDSCAPE

THE BOARD



GROWTH OUTLOOK

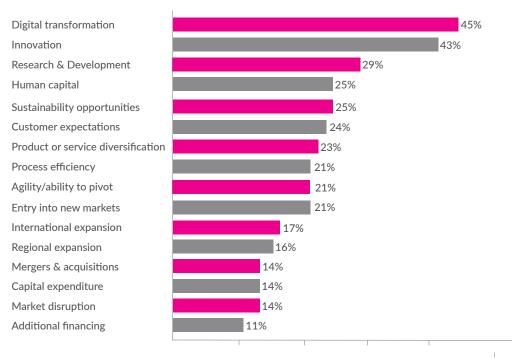
With such high confidence in organisational growth potential, where is growth expected to come from?

Asia-Pacific remains a dynamic region, despite challenges in the world economy, with domestic demand in Asia robust in the face of a weakening appetite for exports. As industries recalibrate for the digital age, digital transformation, innovation and R&D are the top three growth drivers. In keeping with last year, human capital is the fourth growth driver.

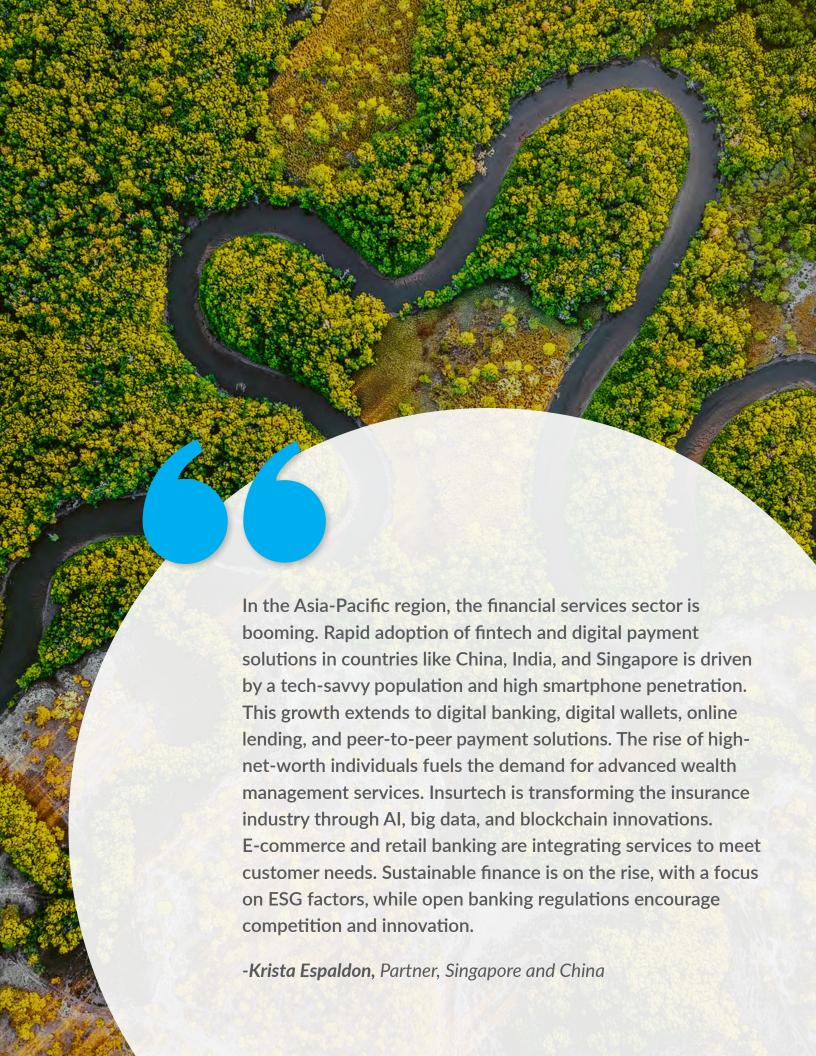
In other areas, the data reveal a shift in focus this year, with much greater attention given to sustainability opportunities, the fifth growth driver; net zero initiatives/circular economy ranked bottom of the list in 2022. Product or service diversification was the third top driver of growth in 2022, now ranking in seventh place.

Findings are mostly on par with global data; innovation and digital transformation are the top two drivers of growth. However, In Asia-Pacific, R&D is a much higher priority, ranking third, compared to twelfth globally.

Organisational growth drivers



45% Digital transformation
43% Innovation
29% Research & development
25% Human capital



GROWTH OUTLOOK TALENT LANDSCAPE CULTURAL LANDSCAPE

THE BOARD

boyden

Risks and challenges

External risks and challenges

In order to understand shifts in strategy and objectives, we explore the risks and challenges leaders are factoring into their decisions.

While findings are consistent with global data showing recession as the top risk, respondents in Asia-Pacific are much more concerned about **cyberattacks** than their global peers; this is the second top risk, compared with seventh globally.

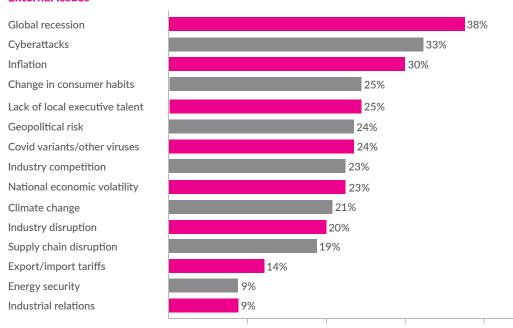
With economic policy supporting consumer-driven growth in the region, particularly in China, change in consumer habits is the fourth top risk, compared with nineth globally. Respondents in this region are also more concerned than global peers about lack of executive talent, as well as covid variants/other viruses. They are less concerned about geopolitical risk and supply chain disruption.

38% Global recession

33% Cyberattacks

30% Inflation

External issues





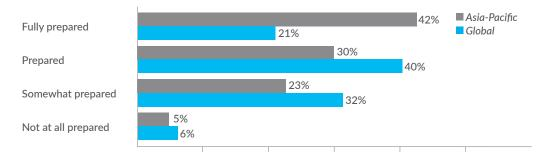
15



Respondents in different sectors have specific concerns:

- Financial services respondents are more concerned about national economic volatility and cyberattacks than a global recession
- Healthcare respondents are as concerned about inflation and change in consumer habits as they are about a global recession

We asked respondents to what extent their leadership team is prepared to manage a recession:



Respondents in Asia-Pacific consider their leadership team to be significantly better prepared than their global peers: twice the amount, 42% of leaders in Asia-Pacific consider their leadership team to be 'fully prepared' compared with 21% of global respondents.





Recruitment and retention challenges are on the rise.

Our clients face a skills mismatch at all levels due to rapid technological advancements like digitization and automation, alongside evolving job requirements. This misalignment between current workforce skills and demand is concerning. The issue is compounded by Thailand's rapidly aging population, resulting in a diminishing labor force. Addressing this shift requires enhanced strategies to engage and retain older talent. Furthermore, the rise of remote work and digital connectivity empowers Thai workers to access global job markets, working for international companies without geographic constraints. This opens doors to broader opportunities with higher incomes than locally available.

-John Gordon Holme, Partner, Thailand

We have observed and are currently witnessing substantial growth in hiring within the manufacturing sector in India, particularly in chemicals and industrial products. As manufacturing capacity expansions and a strong focus on innovation persist, companies are actively seeking exceptional leaders at the C-suite level to elevate their businesses to new heights. This trend is particularly noticeable in Indian promoter-led companies, but multinational corporations are also swiftly following suit. The confidence and optimism displayed by Indian CEOs compared to their counterparts in other parts of Asia play a pivotal role in this trend.

-Nita Keswani, Partner, India



A closer look:

How are leaders handling the threat of recession?

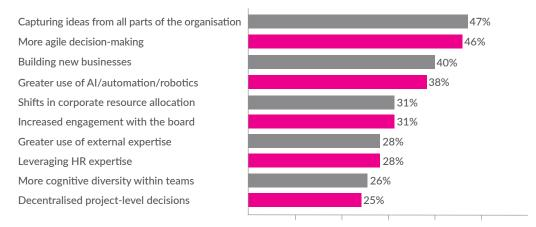
With concerns over a recession, inflation and associated change in consumer habits, we explore the views of respondents on how best to prepare for recession.


Adaptive leaders are creating adaptive organisations, preparing for a predicted global recession through:



Leaders in Asia-Pacific are broadly in line with global peers. The top three priorities are the same, but for leaders in Asia-Pacific the very top priority is 'capturing ideas from all parts of the organisation'. Respondents in this region are focusing more intensively on greater use of Al/automation/robotics, HR expertise, external expertise and cognitive diversity within teams.

'What is your leadership team focusing on to prepare for a predicted recession in 2023?'





GROWTH OUTLOOK

TALENT LANDSCAPE CULTURAL LANDSCAPE

THE BOARD



From a sector perspective, findings are broadly consistent. However:

In financial services, the top priority is decentralised project-level decisions

In healthcare the top priority is shifts in corporate resource allocation

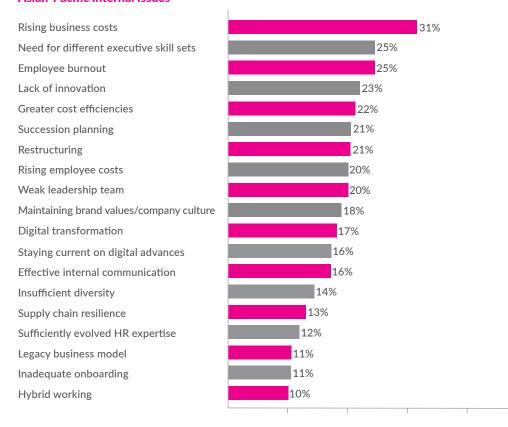
In technology respondents are the most focused on greater use of AI/ robotics/automation, as well as capturing ideas from all parts of the organisation.

Internal risks and challenges

This year internal risks and challenges are primarily about costs, people and innovation. Employee burnout and rising business costs are still among the top three risks. The need for different executive skill sets has replaced a weak leadership team, which fell from third place in 2022 to nineth place this year. People issues include succession planning, a top three risk for more than a fifth of respondents.

With digital transformation, innovation and R&D the top growth drivers, other important challenges are lack of innovation, cost efficiencies and restructuring. Risks that have either been addressed or are less of a concern since last year are supply chain resilience and a legacy business model.

Asian-Pacific internal issues



31% Rising business costs

Need for different executive skill sets

25% Employee burnout

Regional Analysis: Asia-Pacific 19

GROWTH OUTLOOK TALENT LANDSCAPE CULTURAL LANDSCAPE

THE BOARD



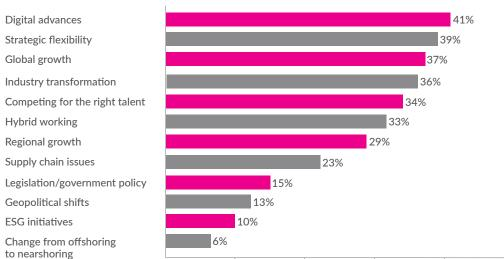
Drivers of structural change

Adaptive leadership is a reflection of the drive towards digital transformation and growth through innovation and R&D.

We therefore see the top three drivers of structural change as: **digital advances**, the top driver for 41% of respondents; **strategic flexibility** for 39% and distinctively for this region, **global growth** for 37%.



Structural change drivers





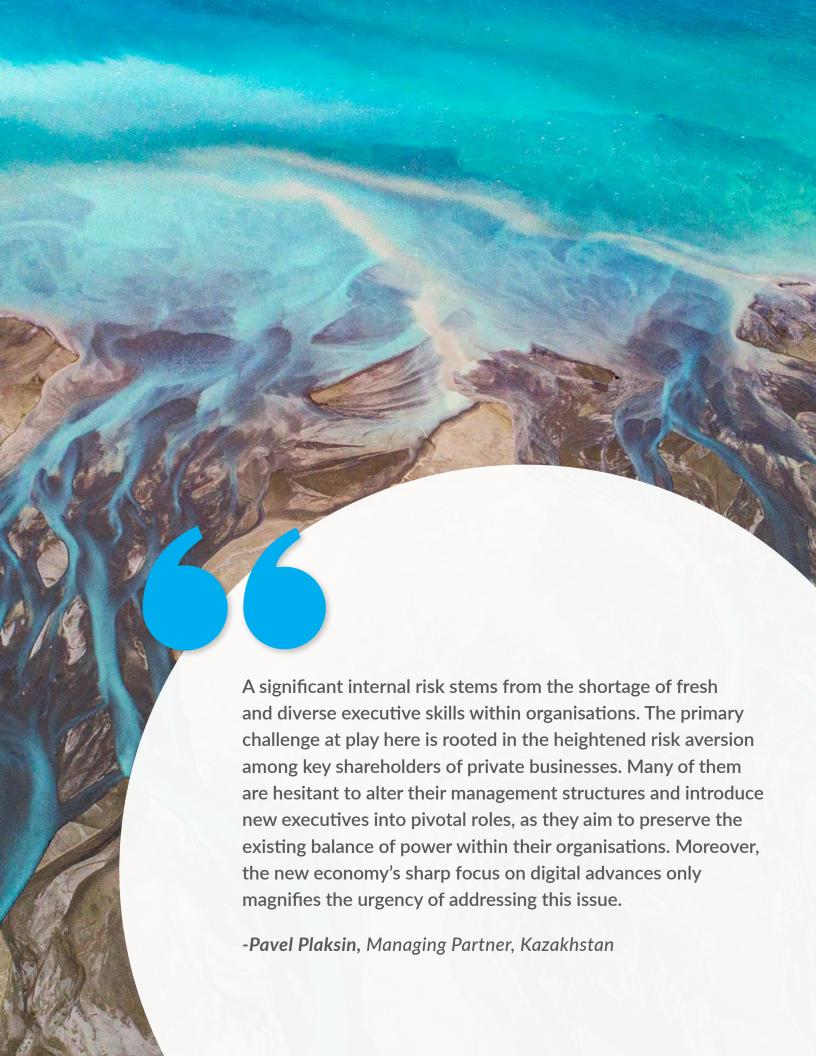
39%

Strategic

flexibility

Global growth is a much stronger driver of structural change than regional growth, at 37% compared with 29% respectively; this correlates with hiring more globally-focused executives (section 03 Talent). **ESG initiatives** have little impact on structural change, at just 10% in Asia-Pacific, compared with 14% globally.





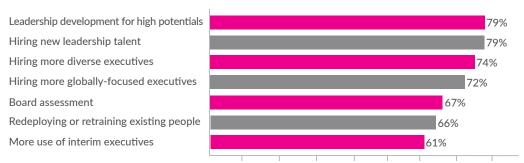


TALENT LANDSCAPE

Investment priorities


In an environment demanding adaptive leadership, what talent-related investments are organisations most likely to make in the next two years?

Talent-related investments



Investment is well above global levels across all talent-related areas, and also above investment levels in the region in 2022. Hiring more diverse executives reveals a nearly 20-point difference year-on-year.



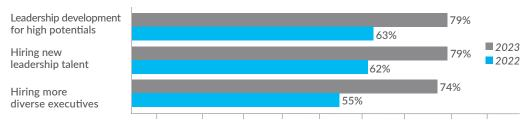


GROWTH OUTLOOK TALENT LANDSCAPE CULTURAL LANDSCAPE

THE BOARD







The top three priorities remain the same, while hiring more globally-focused executives is a higher priority this year. This correlates with global growth being the third top driver of structural change, identified by 37% of respondents (section 02 Growth). Hiring more diverse executives is aligned with managing a global recession through a number of approaches, including more cognitive diversity within teams, a high priority among finance leaders (section 01 Confidence).

Expected use of interim executives is distinctive, at 61% compared with the global average of 38%. This investment continues to prove valuable in the region: it has increased from 34% in 2022 and from 22% in 2021.

The region is also distinctive in its likely investment in **board assessment**: while 47% of global respondents consider this *extremely likely or likely*, in Asia-Pacific it is 67%. This region has the highest number of respondents who are *extremely likely* to invest in board assessment, at nearly a third, 32%, compared with 30% in South America, and 10% in both North America and Europe.

By sector, **technology** is the most active investor; 91% of respondents are *extremely likely or likely* to **hire new leadership talent** and 83% expect to **hire more globally-focused executives.** This sector is also the most focused on **board assessment**, with 79% *extremely likely or likely* to invest in this, compared with the regional average of 67%.

Respondents in **financial services** are also focused on **hiring more diverse executives**, with 81% extremely likely or likely to make this investment.

Respondents in **healthcare** are the most likely to invest in **leadership development for high potentials**, at 93% *extremely likely or likely*, compared with the regional average of 79%. This year, the sector takes over from professional services as the highest investors in **leadership development**.



GROWTH OUTLOOK TALENT LANDSCAPE CULTURAL LANDSCAPE

THE BOARD



The top talent-related investment by sector is:



Leadership development for high potentials

Healthcare



Hiring new leadership talent

Technology



Redeploying or retraining existing people

Financial services



Hiring more diverse executives

Financial services



Hiring more globallyfocused executives

Technology



Board assessment

Technology



More use of interim executives

Technology

Strengthening executive talent

We asked respondents to identify areas where organisations need to strengthen their executive talent. The top three priorities are **innovation**, **digital** and **sustainability skills**.

While this is broadly on par with global peers, the data reveal stark differences compared to last year, when opinions were strong and clustered, in contrast to more widespread views this year. In 2022, priority skills to be strengthened were digital (robotics, AI, machine learning), technology/cloud/cybersecurity, and marketing & sales. In 2022, skills in sustainability were the penultimate priority, whereas this year skills in this area are third priority.

2023

44% Innovation/business transformation

41% Digital (AI, robotics, machine learning)

35% Sustainability

2022

81% Digital (AI, robotics, machine learning)

80% Technology/cloud/cybersecruity

79% Marketing & sales

Regional Analysis: Asia-Pacific 25



The geopolitical landscape and economic model in Asia are adjusting to a lower growth and a more localized world. Companies are seeking leaders capable of aligning strategies with these changes, making the hiring and development of their executive teams a top priority. Data also reveals that digital investments will work in conjunction with talent acquisition, engagement, and leadership development to ensure that the right leaders are in place.

-Mirko Petrelli, Managing Partner, Leadership Consulting, Singapore and China, APAC Regional Practice Leader, Consumer & Retail Practice / HR Practice

As per the latest insights from Aviation Week, by 2024, the Asia-Pacific region is set to dominate Aerospace MRO demand, constituting 33% of the global total. Airlines, on their path to post-Covid recovery, are prioritizing aircraft configuration optimization for enhanced profitability, driving a surge in cabin modifications. Notably, the defense sector is also witnessing significant investments in North Asia and Australia. This boom in the Asia-Pacific market is attracting an influx of multinational corporations and new players, resulting in a heightened demand for local CEOs and senior executives familiar with the region. To seize the burgeoning opportunities, companies are expanding their sales teams in key countries like Singapore, Japan, India, and China.

-Kent Yar, Partner, Singapore

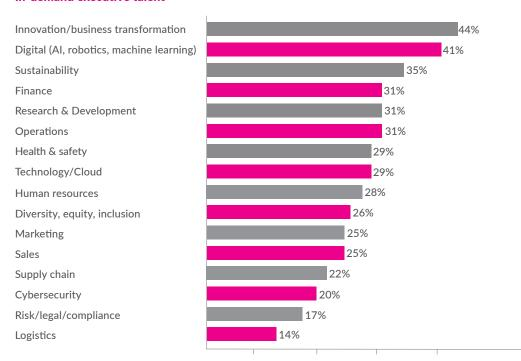
GROWTH OUTLOOK TALENT LANDSCAPE CULTURAL LANDSCAPE

THE BOARD



Compared with global peers this year, there are very different perspectives on research & development, with 31% of respondents in the region identifying this as a top three priority, compared with 19% of global respondents. Skills in health & safety are also a higher priority in Asia-Pacific, where respondents identify COVID/other viruses as a greater external risk than their global peers.

In-demand executive talent





GROWTH OUTLOOK TALENT LANDSCAPE CULTURAL LANDSCAPE

THE BOARD



33% A board committee

29% Chief sustainability

A closer look:

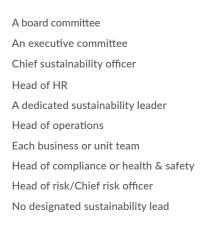
Sustainability

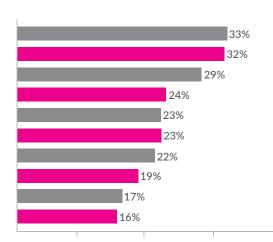
With varied resources across publicly-quoted, private and non-profit organisations, responsibility for sustainability is spread across different corporate functions.

In keeping with global peers, accountability is primarily held at **board** or **executive committee** level, at a combined 65%. While global peers rely more on a dedicated sustainability lead, organisations in Asia-Pacific have a higher number of **chief sustainability officers**: 29% of organisations have this role, compared with 17% globally. This could reflect the importance of sustainability opportunities as an **organisational growth driver**, which ranks fifth in the region (*section 02 Growth*), compared to seventh globally.

However, at this stage, the picture is still mixed: respondents in Asia-Pacific also reveal more reliance for accountability on the **Head of HR**, **Head of operations** and **Head of risk** than their global peers.

Sustainability accountability





This year, we asked respondents 'Is your organisation investing sufficiently in sustainability?'

Respondents in Asia-Pacific are the most confident worldwide that their organisation is investing sufficiently in sustainability, with 79% answering yes, compared with a 59% global average; this breaks down to 75% in South America, 51% in North America and 48% in Europe.





GROWTH OUTLOOK TALENT LANDSCAPE CULTURAL LANDSCAPE

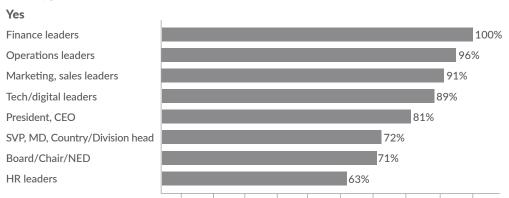
THE BOARD



Data by job function show contrasting opinions:

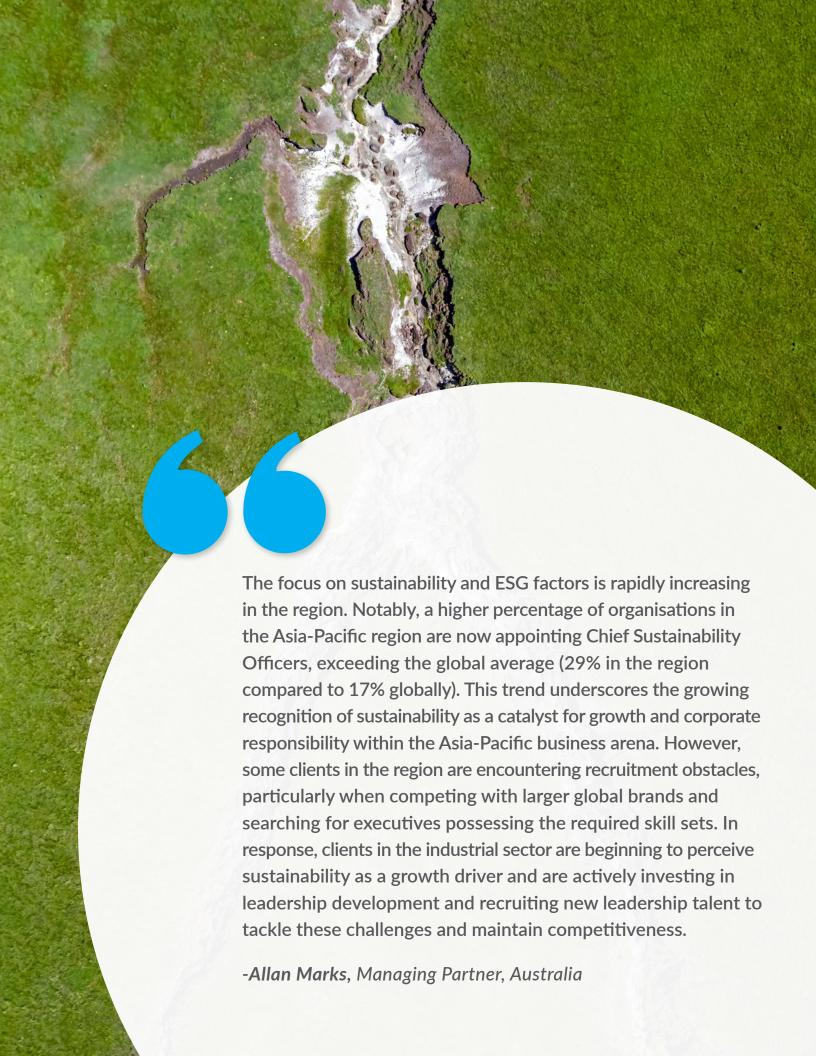
- The most positive respondents in Asia-Pacific finance, operations and marketing/sales leaders are approximately 30 points more positive about their levels of investment than their global peers.
- Finance leaders, at a conclusive 100%, join a consensus with operations leaders at 96% and marketing/sales leaders at 91%.
- President/CEOs are bullish, with 81% saying yes, followed by 72% at SVP level and 71% at board level.
- The 'least positive' are **HR leaders**, with a fairly generous-minded 63% yes, still above the global average.

Data by job function:





29





Drivers of recruitment and retention

We asked respondents which incentives they use for senior-level recruitment and retention. Data for Asia-Pacific show the top four priorities, and how they compare globally.

		Asia-Pacific	Global
	Performance-based bonus	48%	53%
	Flexible working	44%	46%
Recruitment	Hybrid working	39%	44%
	Long-term bonus	38%	32%

	Asia-Pacific	Global
Performance-based bonus	51%	54%
Long-term bonus	46%	
Flexible working	41%	47%
Further leadership development	35%	39%
Hybrid working	34%	38%
	Long-term bonus Flexible working Further leadership development	Performance-based bonus 51% Long-term bonus 46% Flexible working 41% Further leadership development 35%

Low use in Asia-Pacific

Recruitment

21% Childcare allowances

18% ESG commitment

17% Additional holiday (paid/unpaid)

Retention

17% Childcare allowances

15% ESG commitment

14% Additional holiday (paid/unpaid)

In contrast to last year, incentives this year are similar for both recruitment and retention; the focus is on cash remuneration and work lifestyle, and for retention further leadership development. Remuneration is streamlined, with performance-based bonus, long-term bonus and stock options eclipsing bespoke remuneration, travel or childcare allowances.

Other factors such as ESG commitment and career-related incentives such as international exposure or job mobility are also less relevant. Despite employee burnout being the third top internal risk (section 02 Growth), additional holiday is the least used incentive for either recruitment or retention.

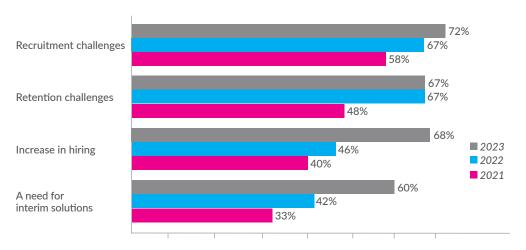
GROWTH OUTLOOK TALENT LANDSCAPE CULTURAL LANDSCAPE

THE BOARD

boyden

Talent look-ahead

Expectations of recruitment challenges continue to grow; this year 72% of respondents expect recruitment challenges through Q2 2024 compared with 67% last year, while retention challenges remain the same at 67%. There is a significant jump in hiring, with 68% of respondents expecting an increase, compared with 46% last year. Another major leap shows 60% expect a need for interim solutions compared with 42% last year.



Compared with global respondents, those in Asia-Pacific reveal greater talent concerns, and a much stronger intent on hiring and using interim solutions.

We asked our respondents to specify their recruitment challenges, revealing the following ranking:

- 1. Competing with bigger brands
- 2. Lack of applicable senior-level skill sets
- 3. Shrinking talent pool
- 4. Difficulty with cultural fit or fluency
- 5. Risk-averse executives, reticent to move
- 6. Mobility/relocation issues
- Cost/bidding wars/'golden hand cuffs'
- 8. Insufficient senior-level soft skills to attract strong candidates
- 9. Finding the right executive search expert
- 10. Reticence over office-based or hybrid working

In common with global peers, competing with bigger brands is the top challenge. This is followed by lack of applicable senior-level skill sets, which correlates with high levels of leadership development and hiring new leadership talent: 79% of respondents expect to make each of these investments.

Lack of applicable senior-level skill sets is a greater challenge for respondents in Asia-Pacific than for global peers; also, risk-averse executives reticent to move, although reticence to move is more culturally expected.







solutions



GROWTH OUTLOOK TALENT LANDSCAPE CULTURAL LANDSCAPE

THE BOARD



CULTURAL LANDSCAPE

How is organisational culture changing?

In an environment dominated by concerns over recession, **leadership visibility** is the top driver of culture shifts and mission-critical for maintaining morale and achieving growth through digital transformation.

Employee needs have a greater impact on culture in Asia-Pacific than globally, due to the risk of employee burnout, high levels of leadership development and anticipated challenges in recruitment and retention.

The third driver of culture shift is **customer/client needs**, reflecting concerns over change in consumer habits and the need for adaptivity to accommodate them.

Organisational agility, a top driver in the region last year, and globally this year, is having significantly less impact on culture, falling from second to seventh place this year. On the other hand, sustainability initiatives feature more strongly this year; net zero initiatives were bottom of the list last year.

Culture shift drivers

Leadership visibility

Employee needs

Customer/client needs
Innovation

Digital advances

Hybrid working

Organisational agility

Sustainability initiatives

Move to project-based work away from defined roles

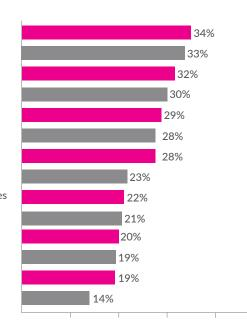
Embedding diversity, equity and inclusion

Avoiding executive burnout

Multigenerational teams

Intra-regional diversity

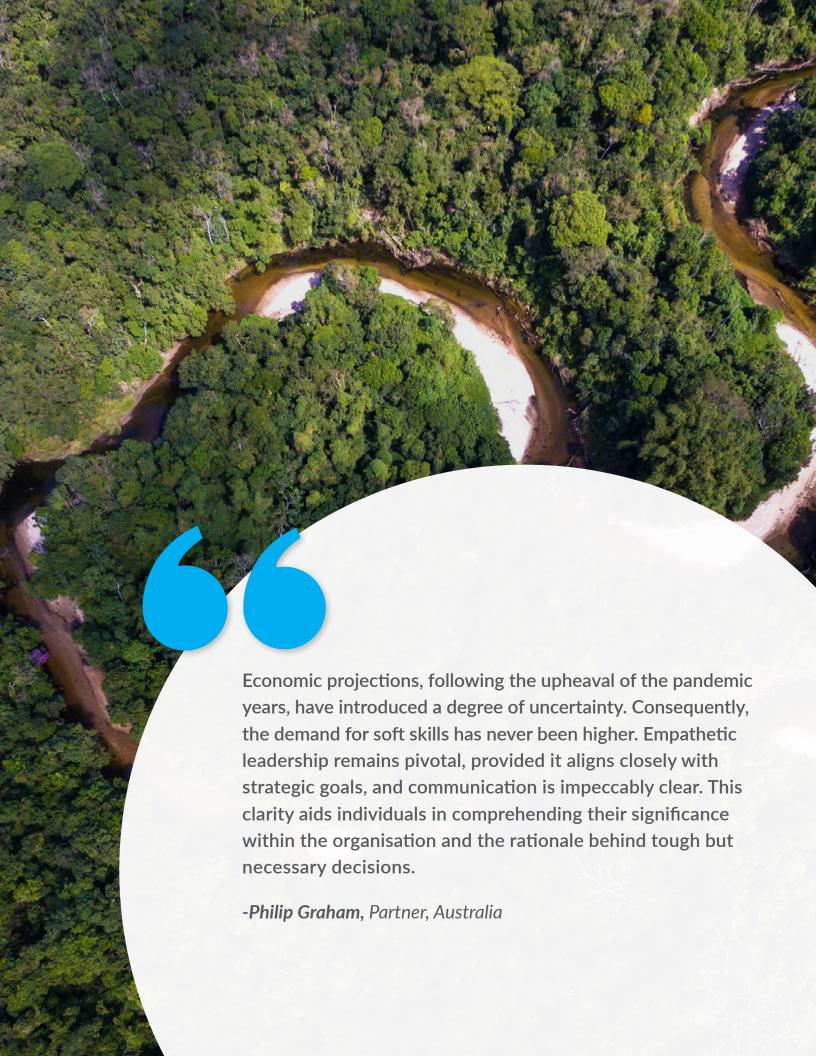
Change in ownership



34% Leadership visibility

33% Employee needs

32% Customer/client needs



GROWTH OUTLOOK TALENT LANDSCAPE CULTURAL LANDSCAPE

THE BOARD



By sector, respondents in **technology** are distinctive for identifying **hybrid working** as the top driver of culture shift; and respondents in **professional services** highlight **project-based work away from defined roles** more than any other sector.

At what stage are these cultural shifts? There is a slight change this year in the **alignment of culture and behaviors** to **organisational purpose and business objectives**; this has improved by one point since 2022, scoring 7 out of 10.

Environment, social and governance progress

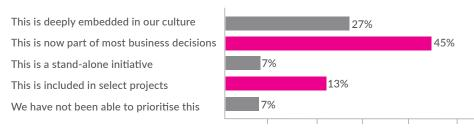
What impact are Environment, Social and Governance (ESG) initiatives having on culture?

We look at two areas here: ESG in general and Diversity, Equity & Inclusion (DEI) in particular. While we acknowledge that DEI is part of 'social' in ESG, we have separated it out to reflect the high proportion of organisations focusing specifically and separately on DEI.

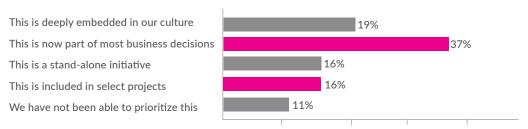
In our previous surveys, findings show that ESG and DEI are gradually shifting the culture of the organisation. This year shows marked improvement in **DEI** progress in Asia-Pacific: for **72% of respondents** DEI is deeply embedded in the culture, or part of most business decisions, compared with 48% for these measures last year. The region is ahead of the global average, with 57% reporting these measures.

There has also been significant improvement in **ESG** progress, with 56% of respondents reporting this deeply embedded in the culture, or part of most business decisions, compared with 44% last year. The region is slightly ahead of the global average, with 52% reporting these measures.

Diversity, equity & inclusion progress



Environment, social and governance progress



35



In the consumer and retail sector in India, leaders' standout quality is adaptability, particularly in the post-pandemic era. They are formulating strategies for sustainable supply chains and eco-friendly product lines to reduce their carbon footprint, appealing to environmentally conscious consumers. This dynamic landscape is fostering a fusion of tradition and modernity in retail experiences, as leaders focus on digital payments, omnichannel strategies, and eco-friendly packaging. Furthermore, the retail sector is placing a premium on personalized shopping experiences, harnessing AI and data analytics to align with contemporary goals.

-Shalini Kandhari, Partner, India

In Japan's Healthcare & Life Sciences sector, soft skills are the linchpin of transformative leadership. Amid growth challenges and talent alignment, pivotal skills include inspiring teams, driving change, and attracting/retaining talent. Leadership visibility takes center stage, fostering adaptivity and resilience. In the face of recruitment challenges, empathy, mentoring, and multicultural perspectives become essential, shaping a progressive and culturally agile future for regional organisations.

-Stephen L. Irish, Ph.D., Managing Partner, Japan

GROWTH OUTLOOK TALENT LANDSCAPE CULTURAL LANDSCAPE

THE BOARD



Soft skills in leadership

Culture comes from the top, from leadership behaviour and soft skills.

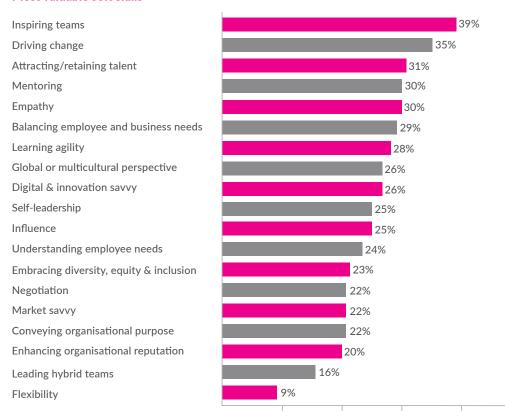
We asked our respondents to rank the most valuable leadership soft skills, selecting up to five. Responses are widespread, with **inspiring teams** and **driving change** more pronounced, followed by **attracting/retaining talent**.

The importance of **inspiring teams** correlates with the importance of leadership visibility, the top driver of culture shifts in the region. With employee needs the second top driver of culture shifts, **mentoring** and **empathy** are important attributes for leadership, as well as **balancing employee** and **business** needs.

With 72% of respondents expecting recruitment challenges, attracting/retaining talent is the third most valuable soft skill, versus seventh priority among global peers. This reflects the need for different executive skill sets, the second top internal risk.

In other areas, respondents in Asia-Pacific place more value than global peers on **global or multicultural perspective** and **digital & innovation savvy**. They see less value than their global peers in **self-leadership**.

Most valuable soft skills



39% Inspiring teams
35% Driving change
31% Attracting/
retaining talent





How confident are respondents that the skill sets within their current board are aligned with strategy?

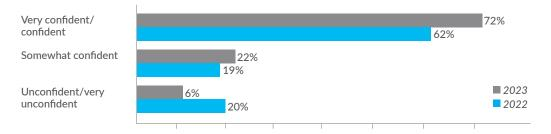
Confidence in having the right talent on the board/executive committee to align with strategy is high, at 72% *very confident or confident*. Confidence tends to rise with seniority, but in Asia-Pacific confidence in both the workforce and the leadership team is yet higher, at 75% and 76% respectively.

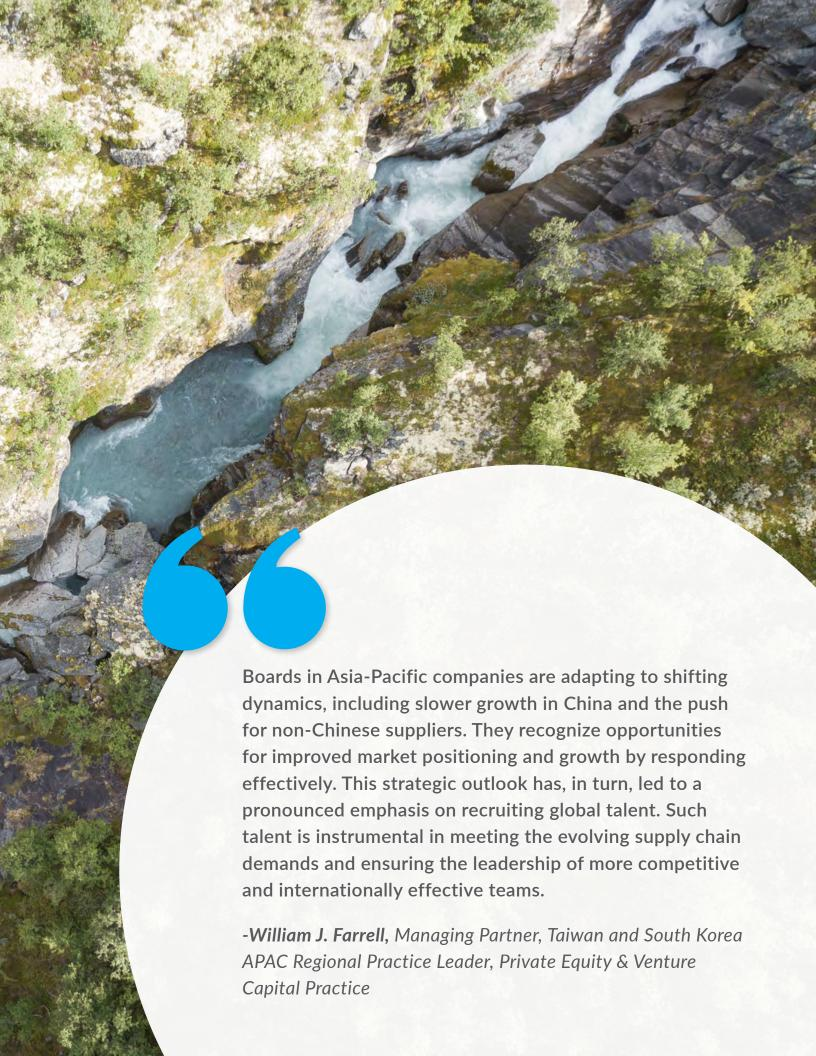
Compared with the global average, respondents in Asia-Pacific are more confident by six points:





Confidence in board/executive committee skills has shifted significantly compared with last year, when a fifth of respondents were *unconfident* or *very unconfident*; that has now dropped to 6%. This year there is a 10-point increase in respondents who are very confident or confident, outpacing global peers, among whom there is a four-point increase.





GROWTH OUTLOOK TALENT LANDSCAPE CULTURAL LANDSCAPE

THE BOARD



Strengthening board talent

We asked respondents 'Does your organisation need to strengthen board talent in any of the following areas over the next two years?'

1 d0%
Digital (AI, robotics, machine learning)

2 39% Innovation/business transformation

30% Sustainability

Priority board skills

Digital (AI, robotics, machine learning)
Innovation/business transformation

Sustainability

Finance

Research & development

Health & safety

Diversity, equity & inclusion

Operations

Sales

Human resources

Marketing

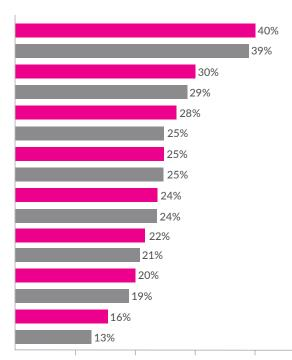
Technology/cloud

Risk/legal/compliance

Supply chain

Cybersecurity

Logistics







In keeping with global peers, the most important skills to strengthen at board level are digital, innovation/business transformation and sustainability, reflecting the top growth drivers of digital transformation and innovation, and the importance ascribed to sustainability opportunities.

The top priorities are broadly on par with findings last year, but skills in **finance** and **research & development** attract greater attention this year, with finance moving from eighth to fourth place, and R&D moving from 11th to fifth place. This makes the skills that need strengthening at board level the same top five skills that need to be strengthened at executive level (*section 03 Talent*). There is usually a difference, with the executive and the board complementing each other.

In shifting the focus a little at board level, to what extent will organisations conduct **board assessments?** 67% report it extremely likely or likely that their organisation will invest in this over the next two years, compared with 41% in 2022 and 33% in 2021.



Asia-Pacific

67% Extremely likely or likely to invest in board assessment



Global

47% Extremely likely or likely to invest in board assessment

Respondents in Asia-Pacific reveal higher levels of intent to invest than global peers in board assessment, and executive skills, reflecting human capital as a top growth driver alongside digital transformation, innovation and R&D, at both board and executive level.





Boards of Indian industrial and new energy companies are increasingly turning to the global talent market to identify Non-Executive Directors with skill sets that are challenging to find locally, such as digital acumen and sustainability expertise. Experienced candidates from diverse backgrounds are also in high demand as we see more multinational corporations appointing Indian leaders to their global boards.

-Dinesh Mirchandani, Managing Partner, India

There's a remarkable surge in digital-fuelled innovation and business transformation throughout the Asia-Pacific region. Our findings affirm a trend that many of us have personally experienced: there is a notable gap between the demand for leadership talent equipped with a contemporary, digitally enabled mindset and skillset. It underscores the pressing need for organisations and their board of directors to refresh and examine their skill sets to guide organisations effectively through this period of rapid change

-Alun Parry, Managing Partner, Australia



CONCLUSION

Asia's highly adaptive digital consumers have spurred transformation and innovation, creating a robust growth platform, but with economic policy supporting consumer-driven growth, global recession is top of mind. As organisations in Asia-Pacific strive to maintain global growth through structural change, they are investing much more in diverse and globally-focused executives than global peers.

As global competition settles around digital capabilities, particularly AI and robotics, other avenues to growth are emerging, notably sustainability, with reportedly robust investment, a strong focus on skills and marked progress in corporate culture.

The fulcrum for adaptivity through strategy and talent in this region is global, providing for strategic flexibility leveraged by more globally-focused executives. In terms of growth potential, Asia-Pacific is in a strong position, but the pressure is on; organisations that flourish will compete the hardest for adaptive leaders who can deliver for adaptive consumers in the region and beyond.

Read 2023 Boyden Global Executive Survey



This research was conducted in Q2 2023 among senior executives worldwide, with more than 200 responses from Asia-Pacific. These respondents are: 20 percent board/president/CEOs; 23 percent SVP, division or country heads; 14 percent tech/digital leaders; the remainder are operations, finance, HR, marketing & sales leaders and partners. By organisation, 56 percent are private/independent; 18 percent publicly-quoted; 8 percent private/family-owned; the remainder are private equity-backed, social enterprise and start-up businesses. By sector, 40 percent are in technology; 16 percent are in financial services; 12 percent are in industrial; 10 percent are in consumer & retail; 9 percent are in healthcare & life sciences; the remainder are in professional services, academic, non-profit and private equity.

REPORT CONTRIBUTORS



Neil Bevan *Partner, Japan*



Philip GrahamPartner, Australia



Dinesh Mirchandani Managing Partner, India



Melody Chang Principal, China



Stephen L. Irish, Ph.D. *Managing Partner, Japan*



Neil Morrison Managing Partner, China and Singapore Global Sector Co-Leader, Supply Chain & Logistics



Krista EspaldonPartner, Singapore and China



Abhay Joshi Partner, India



Alun Parry Managing Partner, Australia



William J. Farrell Managing Partner, Taiwan and South Korea APAC Regional Practice Leader, Private Equity & Venture Capital Practice



Shalini Kandhari Partner, India



Mirko Petrelli Managing Partner, Leadership Consulting, Singapore and China APAC Regional Practice Leader, Consumer & Retail Practice / HR Practice



Thomas Fortier *Partner, Japan*



Nita Keswani Partner, India



Pavel Plaksin Managing Partner, Kazakhstan



John Gordon HolmePartner, Thailand



Allan Marks Managing Partner, Australia



Kent Yar Partner, Singapore